Environmental Product Declaration

In accordance with ISO 14025:2006 and EN 15804:2012+A2:2019/AC:2021 for:

EPD®





CLT (Cross Laminated Timber)

by


Stora Enso

Programme: The International EPD® System, <u>www.environdec.com</u>

Programme operator: EPD International AB

EPD registration number: S-P-09949
Publication date: 2023-10-06
Valid until: 2028-10-06

An EPD should provide current information and may be updated if conditions change. The stated validity is therefore subject to the continued registration and publication at www.environdec.com



General information

Programme information

Programme:	The International EPD® System			
	EPD International AB			
A darage.	Box 210 60			
Address:	SE-100 31 Stockholm			
	Sweden			
Website:	www.environdec.com			
E-mail:	info@environdec.com			

Accountabilities for PCR, LCA and independent, third-party verification					
Product Category Rules (PCR)					
CEN standard EN 15804 serves as the Core Product Category Rules (PCR)					
Product Category Rules (PCR): PCR 2019:14, v1.2.5 Construction products (EN 15804:A2). Sub-PCR- 006, Wood and wood-based products for use in construction (EN 16485). UN CPC 314					
PCR review was conducted by: The Technical Committee of the International EPD® System. See www.environdec.com/TC for a list of members. Review chair: Claudia A. Peña, University of Concepción, Chile. The review panel may be contacted via the Secretariat www.environdec.com/contact.					
Life Cycle Assessment (LCA)					
LCA accountability: Product Sustainability, Stora Enso – Division Wood Products					
Third-party verification					
Independent third-party verification of the declaration and data, according to ISO 14025:2006, via:					
Third-party verifier: Martin Erlandsson, IVL Swedish Environmental Research Institute					
Approved by: The International EPD® System					
Procedure for follow-up of data during EPD validity involves third party verifier:					
⊠ Yes □ No					

The EPD owner has the sole ownership, liability, and responsibility for the EPD.

Please note: EPDs within the same product category but registered in different EPD programmes, or not compliant with EN 15804, may not be comparable. For two EPDs to be comparable, they must be based on the same PCR (including the same version number) or be based on fully-aligned PCRs or versions of PCRs; cover products with identical functions, technical performances and use (e.g. identical declared/functional units); have equivalent system boundaries and descriptions of data; apply equivalent data quality requirements, methods of data collection, and allocation methods; apply identical cut-off rules and impact assessment methods (including the same version of characterisation factors); have equivalent content declarations; and be valid at the time of comparison. For further information about comparability, see EN 15804 and ISO 14025.

Company information

Owner of the EPD: Stora Enso

Contact: Product Sustainability - Division Wood Products

<u>Description of the organisation:</u> Part of the global bioeconomy, Stora Enso is a leading provider of renewable products in packaging, biomaterials, wooden construction and paper, and one of the largest private forest owners in the world. We believe that everything that is made from fossil-based materials today can be made from a tree tomorrow. With renewable materials at the foundation, our solutions for paper, packaging, wooden construction and biomaterials are today found across continents and industries. We are active in sectors such as building, retail, food and beverages, manufacturing, publishing, pharmaceutical, cosmetics, confectionary, hygiene and textiles.

The Wood Products division is the largest sawn wood producer in Europe and a leading provider of renewable wood-based solutions for the construction industry. Our growing Building Solutions business offers building concepts to support low-carbon construction and sustainable designs. We develop digital tools to simplify the designing of building projects with wood. We also offer applications for windows, doors and for packaging industries, and our pellets provide a sustainable heating solution.

All our mills run an integrated management system, which is certified in accordance with Chain of Custody (FSC® and/or PEFC), quality management (ISO 9001), environmental management (ISO 14001), health and safety (ISO 45001), and energy management (ISO 50001) requirements.

Product-related or management system-related certifications:

ISO 9001:2015 Quality Management System

ISO 14001:2015 Environmental Management System

ISO 45001:2018 Occupational Health and Safety Management System

ISO 50001:2018 Energy Management System

FSC® and PEFC Chain of Custody multi-site certificates

Due Dilligence System standard (FSC® Certified Wood, PEFC, Sustainable Biomass Program)

Name and location of production site(s):

Mill name	Location	CLT annual capacity
Bad St. Leonhard Sawmill	Wisperndorf 4, 9462 Bad St. Leonhard, Austria	80 000 m ³
Gruvön Sawmill	Timmervägen 2, 664 33 Grums, Sweden	80 000 m³
Ybbs Sawmill	Bahnhofstrasse 31, 3370 Ybbs an der Donau, Austria	110 000 m³
Zdirec Sawmill	Nádražní 66, 58263 Ždírec nad Doubravou, Czech Republic	120 000 m³

This EPD covers 100 % of the CLT by Stora Enso production (volume). Life Cycle Impact Assessment results are weighted averages of the production volumes of the reference year of data.

Product information

Product name: CLT by Stora Enso

<u>Product identification:</u> CLT by Stora Enso is placed on the marked according to ETA-14/0349 (European Technical Assessment)

Product description: Cross laminated timber (CLT) is a solid wood construction product consisting of at least three bonded single-layer panels arranged at right angles to each other. Sizes of up to 3,45 x 16 metres can be produced. CLT by Stora Enso solid wood panels are made up of several layers and are available in different panel thicknesses. The layers are bonded with carefully selected adhesives that are suitable for their respective purpose. CLT by Stora Enso products are long-lasting and safe to use and recycle. They are continuously tested to ensure that they meet the strictest requirements in terms of ambient air emissions. CLT by Stora Enso also offers virtually boundless possibilities in terms of construction concept, style and architecture. It is suitable for internal and external walls and for floors and roofs.

CLT by Stora Enso is extremely versatile and can be fully combined with other building materials. Thanks to its load distribution properties in two directions, it sets no limits to architectural building projects. For this reason, it is becoming increasingly used for the construction of houses and apartment buildings, as well as for industrial and commercial buildings and as a high-quality structural building material with an excellent strength to weight-ratio.









LCA information

Functional unit / declared unit: 1 m³ of CLT by Stora Enso with a moisture content of 12 %

Reference service life: The reference service life (RSL) is understood as the period of time until the structure is replaced, rebuild, renovated or restored. If properly installed, the service lifetime of the CLT by Stora Enso is equal to the lifetime of the building, and thus 50 years is the default reference service life. Wood products can reach over 100 years' service life in service classes 1 and 2.

<u>Time representativeness:</u> Data for the study was collected from the production sites and represents the year 2020. This data includes raw material supply, transport distances, fuels, energy consumption, packaging, produced CLT by Stora Enso, by-products and waste.

<u>Database used:</u> Ecoinvent 3.8 (November 2021)

LCA software used: SimaPro 9.3.0.3

Description of system boundaries:

Cradle to gate with options, modules C1–C4, module D and with optional modules (A1–A3 + C + D and additional modules).

Target group: business to business and business to consumers

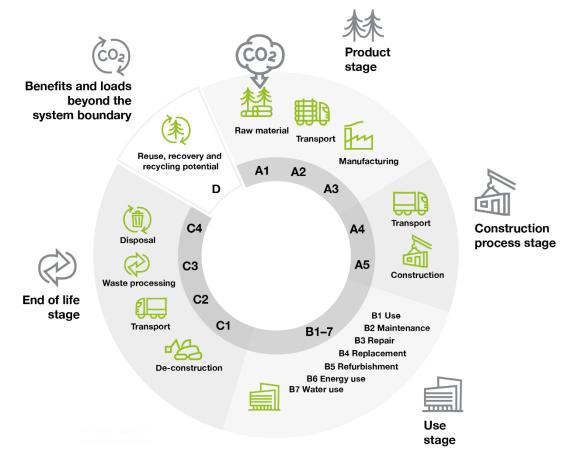
<u>Allocation:</u> Environmental impact from forestry operations is allocated to the roundwood only and nothing to forestry residues such as branches and tops.

The production of sawn timber and further processed CLT by Stora Enso results in several valuable byproducts like wood chips used for example in cellulose pulp production, as well as sawdust, bark and dry wood chips that can be used as biofuels.

The environmental impact allocation from the sawmill and further processing have been done between sawn timber and by-products as well as the main product and by-products based on economic revenue in accordance with EN 15804.

<u>Cut-Off Rule:</u> 1 %. This rule is based on the assumption that the input flows do not have a major impact on the environmental impacts as a whole. In insufficient data cases for such material flows known to have the potential to cause significant emissions into air and water or soil related to the environmental indicators, conservative "worst case" assumptions have been used when filling the data gaps.

System diagram:

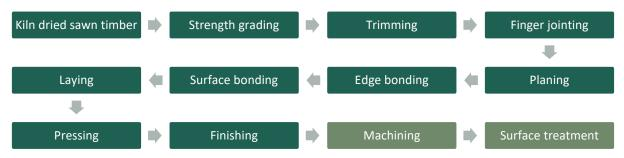


Product stage:

A1: This stage covers the extraction and processing of raw materials, such as forestry operations as well as glue production. All Stora Enso's wood raw material is sourced through a third-party certified wood traceability system. Stora Enso traceability system is certified according to FSC® and PEFC Chain of Custody systems.¹

A2: This stage covers the transportation of the raw materials to the mill and the fuels needed for on-site transportation. The wood supply operations cover procurement of softwood from Austria, its neighboring countries and Sweden. Purchased logs are spruce logs transported with trucks and train.

A3: This stage covers the production of CLT by Stora Enso and by-products. Generation of electricity or heat from primary energy resources are counted. Also packaging materials and the treatment of waste not leaving the factory with the product are counted.



More information on the manufacturing process of CLT can be accessed via <u>The making of CLT by Stora Enso - YouTube</u>

_

¹ FSC® trademark license nr. C125195

Construction process stage:

A4: This stage shows additional information such as average figures from the transportation to the construction sites. The figures show the impact of 1 m³ CLT by Stora Enso delivered to European customer from one of its production units. Transportation distance is a weighted average based on % of sales volumes.

Scenario information	Values and units
Vehicle type used for transport	Transport, freight, lorry >32 metric ton, EURO6
Fuel type and consumption of vehicle	Low sulphur diesel 0,015969 liter/tkm
Distance	634 km
Capacity utilisation (including empty returns)	50 %
Bulk density of transported products	470 kg/m³

A5: The construction process includes such packaging waste, which relates to the delivered product as well as the lifting of CLT by Stora Enso. No assembly of the elements is considered because of the multiple application possibilities, meaning additional metal pieces (fittings, screws) or other materials possibly needed for the installation like glues, sealants, rubbers etc. are excluded from the product system.

Use stage:

B1–B7: There are no environmental impacts expected in the use phase, and at least no harmful substances are released to air, water or ground during the use of the product.

End-of-life scenarios:

C1–C4 and Module D: Four alternative European average scenarios have been presented for the end-of-life stage. Wood has an average content in European Construction and Demolition waste of around 2,3 %. Cascading usage should be applied and therefore re-use and recycling should be preferred over incineration. If this principle can't be followed incineration in general is a treatment with the highest net savings and therefore considered as main scenario in this EPD.²

Please note: The end-of-life options are scenario based and the choice of the most appropriate one can vary from situation, country and their legislation, energy and raw material availability. The options should indicate the potential environmental impact. Specific scenarios are available on request.

See chapter	Environmental information	Ac	dditional environmental informati	on
Scenario	100 % Incineration with		100 % Re-Use	100 % Landfill with
	energy recovery	to wood chips	in coherent form	energy recovery
Stage C1	Deconstruction / Demolition			
- 13.g 1	470 kg which equals the de	I	l .	
	Transport to the	!		Transport to landfill
Stage C2	incineration site	sorting platform	sorting platform	Transport to landing
	Distance is assumed to be	50 km in each scenario.		
Stage C3	Crushing, site operation and wood combustion. Biogenic carbon flows and energy stored as material are balanced out according to EN 16485.	Sorting and crushing at the platform. Biogenic carbon flows and energy stored as material are balanced out according to EN 16485.	Sorting and preparing at the platform. Biogenic carbon flows and energy stored as material are balanced out according to EN 16485.	-
Stage C4	-	-	-	Landfilling (waste operation, leachate treatment and landfill gas combustion). Biogenic carbon flows and energy stored as material are balanced out according to EN 16485 as if released

² Damgaard, Anders, et al. "Background data collection and life cycle assessment for construction and demolition waste (CDW) management." (2022).

				immediately without taking into account delayed emissions.
Module D	Avoided impact of electricity production and thermal energy recovery.	Avoided impact of forestry, harvesting, wood chips preparation and drying.	Avoided impact of producing CLT from virgin wood.	Avoided impact of electricity production and thermal energy recovery from landfill gas.
Additional information on Module D scenario	For the thermal energy recovery, it is assumed that European average heat produced from natural gas is replaced. The replaced electricity is referring to the European average grid mix.	Wood chips produced from virgin wood and representing European average market are replaced, considering additional transport and energy to produce wood chips in the same quality from the recycled product.	CLT produced from virgin wood and representing Stora Enso's CLT production units, as declared in this EPD, are replaced, considering additional energy for cutting, drilling or sanding of the re-used product.	For the thermal energy recovery, it is assumed that European average heat produced from natural gas is replaced. The replaced electricity is referring to the European average grid mix.

Please note: Module D declares potential benefits and loads of secondary material, secondary fuel or recovered energy leaving the product system. The information given in Module D lies beyond the system boundary.

Modules declared, geographical scope, share of specific data (in GWP-GHG results) and data variation (in GWP-GHG results):

	Product stage			Constr proc sta		Use stage				En	d-of-li	fe sta	ge	Resource recovery stage			
	Raw material supply	Transport	Manufacturing	Transport	Construction installation	Use	Maintenance	Repair	Replacement	Refurbishment	Operational energy use	Operational water use	De-construction demolition	Transport	Waste processing	Disposal	Reuse-Recovery-Recycling- Landfill-potential
Module	A 1	A2	А3	A4	A 5	В1	В2	В3	В4	В5	В6	В7	C1	C2	С3	C4	D
Modules declared	Х	Х	Х	Х	Х	Х	Х	Х	Х	Х	Х	Х	Х	Х	Х	Х	Х
Geography	EU	EU	AT, CZ, SE	EU	EU	EU	EU	EU	EU	EU	EU	EU	EU	EU	EU	EU	EU

GWP-GHG (A1-A3): specific data used: 55 %, variation - products: 0 %, variation - sites: \pm 22 %.

Technical information

Properties	Definition
Application	Structural elements for walls, floors & roofs
ETA number	14/0349
Maximum dimensions	Length: 16 m / Width: 2,95 m / Thickness: 0,32 m
Invoiced widths	2,25 m / 2,45 m / 2,75 m / 2,95 m (on request up to 3,45 m)
Panel lay-up	3, 5, 7 or more layers depending on structural design requirements
Wood species	Spruce (pine, fir, stone pine/larch and other wood types on request)
Strength class	C24 according to EN 338, maximum 10 % C16 permitted (other strength class compare with ETA 14/0349)
Moisture content	12 % +/-2 % on delivery
Adhesives	Formaldehyde-free PUR adhesive for finger jointing and surface bonding, approved for load-bearing and non-load-bearing components indoors and outdoors according to EN 15425; Formaldehyde-free EPI adhesive for edge bonding
Surface quality	Non-visual quality (NVI), Industrial visual quality (IVI) and Visual quality (VI); the surfaces are always sanded on both faces
Weight	For determining transport weight: approx. 470 kg/m³
Fire rating	Timber components (apart from floors) Euroclass D-s2, d0 Floors Euroclass Dfl-s1
Thermal conductivity	0,12 W/(mK)
Air tightness	CLT by Stora Enso panels are made up of at least three layers of single-layer panels and are therefore extremely air-tight. The air-tightness of a 3-layer panel was tested according to EN 12114
Service class	Service class 1 and 2 according to EN 1995-1-1

Content information

Product components	Weight, kg	Post-consumer material, weight-%	Biogenic material, weight- % and kg C/m³
Wood (Picea abies and Pinus sylvestris)	465,2	-	99 % / 207,8
Polyurethane (PUR) resin	4,2	-	0 % / 0
Emulsion polymer isocyanate (EPI) resin	0,5	-	0 % / 0
Hardener	0,1	-	0 % / 0
TOTAL	470	-	99 % / 207,8

Packaging materials	Weight, kg	Weight-% (versus the product)	Weight biogenic carbon, kg C/kg
Plastic wrap	0,67	0,14	0
Plastic straps	0,03	0,01	0
Bubble wrap	0,08	0,02	0
Cardboard	< 0,1	< 0,1	< 0,1
TOTAL	0,78	0,17	< 0,1

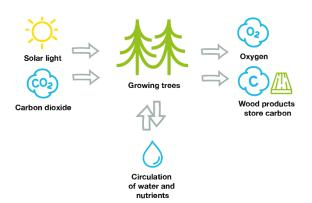
Dangerous substances from the candidate list of SVHC for Authorisation	EC No.	CAS No.	Weight-% per declared unit
Total	-	-	-

Biogenic carbon content at the factory gate

Biogenic carbon content	Unit (expressed per declared unit)				
Biogenic carbon content in product	762 kg CO ₂ eq. / m³ = 207,8 kg C / m³				
Biogenic carbon content in accompanying packaging 0 kg CO ₂ eq. / m³ = < 0,1 kg C / m³					
Please note: 1 kg biogenic carbon is equivalent to 44/12 kg of CO ₂					

Carbon sequestration and storage:

The sequestration of carbon dioxide (CO_2) is unique to renewable materials. Biogenic carbon content of a renewable material is an outcome of the CO_2 that has effectively been removed from the atmosphere by photosynthesis of growing trees and other plants, and turned into sugars (carbon) and oxygen. The quantity of atmospheric CO_2 has thus been reduced. The longer the CO_2 is not in the atmosphere but stays stored in a material, the greater the environmental benefit.



Biogenic carbon of wood is calculated according to the EN 16485 and 16449 standards. Half of the dry mass of wood is carbon. Each kg of stored biogenic carbon is equal to \sim 3.67 kg of CO₂, which is effectively removed from the atmosphere. In case of CLT by Stora Enso the biogenic carbon content is -762 kg CO₂ eq./m³. Biogenic carbon enters the product system in forest (module A1) and for calculation purpose it is assumed to leave latest from the product system in the end-of-life stage (module C). This assumption can be made when wood is sourced from sustainably managed forest.

Environmental Information

Below tables are describing the environmental indicator results of 1 m³ CLT by Stora Enso along its life cycle. INCINERATION as the most representative end-of-life scenario in Europe is applied. The incineration scenario is describing the dismantling and chipping of CLT before incineration and is replacing average European heat produced with natural gas and average European market high voltage electricity. Other end-of-life scenarios have been made available in the chapter "Additional environmental information".

Mandatory impact category indicators according to EN 15804+A2

	Results per declared unit – 1 m³ CLT by Stora Enso													
Indicator	Unit	A 1	A2	А3	A1-A3	A4	A5	B1-B7	C1	C2	C3	C4	D	
GWP-fossil	kg CO₂ eq.	3,26E+1	8,71E+0	1,12E+1	5,26E+1	2,59E+1	5,38E+0	0,00E+0	4,01E+0	2,04E+0	2,02E+1	0,00E+0	-2,67E+2	
GWP-biogenic	kg CO₂ eq.	-7,62E+2	6,28E-3	3,40E-1	-7,62E+2	1,03E-2	1,00E-3	0,00E+0	6,98E-4	8,12E-4	7,62E+2	0,00E+0	-7,51E-1	
GWP luluc	kg CO₂ eq.	8,26E-1	4,73E-3	4,76E-2	8,78E-1	9,72E-3	4,06E-4	0,00E+0	3,97E-4	7,67E-4	2,27E-3	0,00E+0	-2,77E-1	
GWP total	kg CO₂ eq.	-7,29E+2	8,72E+0	1,16E+1	-7,08E+2	2,59E+1	5,38E+0	0,00E+0	4,01E+0	2,05E+0	7,82E+2	0,00E+0	-2,68E+2	
ODP	kg CFC 11 eq.	2,36E-6	4,47E-6	2,32E-6	9,15E-6	6,46E-6	8,53E-7	0,00E+0	8,49E-7	5,10E-7	1,75E-6	0,00E+0	-2,86E-5	
AP	mol H⁺ eq.	1,09E-1	4,92E-2	1,53E-1	3,11E-1	8,26E-2	2,02E-2	0,00E+0	2,00E-2	6,51E-3	2,04E-1	0,00E+0	-7,43E-1	
EP-freshwater	kg P eq.	5,66E-3	1,09E-4	5,79E-4	6,35E-3	1,85E-4	1,34E-5	0,00E+0	1,32E-5	1,46E-5	1,01E-4	0,00E+0	-1,25E-2	
EP-marine	kg N eq.	3,60E-2	1,02E-2	4,58E-2	9,19E-2	1,82E-2	7,87E-3	0,00E+0	7,75E-3	1,43E-3	9,41E-2	0,00E+0	-1,17E-1	
EP-terrestrial	mol N eq.	3,44E-1	1,12E-1	6,01E-1	1,06E+0	2,02E-1	8,65E-2	0,00E+0	8,52E-2	1,59E-2	1,07E+0	0,00E+0	-1,32E+0	
POCP	kg NMVOC eq.	3,04E-1	3,98E-2	1,21E-1	4,65E-1	7,95E-2	2,44E-2	0,00E+0	2,41E-2	6,27E-3	2,82E-1	0,00E+0	-3,90E-1	
ADP minerals&metals ³	kg Sb eq.	8,10E-5	2,31E-5	1,17E-4	2,21E-4	6,20E-5	2,11E-6	0,00E+0	2,04E-6	4,89E-6	2,00E-5	0,00E+0	-1,40E-4	
ADP-fossil3	MJ	2,20E+2	2,86E+2	3,10E+2	8,16E+2	4,22E+2	5,48E+1	0,00E+0	5,45E+1	3,33E+1	1,21E+2	0,00E+0	-5,07E+3	
WDP ³	m³	1,52E+1	5,03E-1	5,16E+0	2,09E+1	1,41E+0	8,26E-2	0,00E+0	7,77E-2	1,11E-1	1,21E+0	0,00E+0	-2,79E+1	
Acronyms	GWP-fossil = Global Warming Potential fossil fuels; GWP-biogenic = Global Warming Potential biogenic; GWP-luluc = Global Warming Potential land use and land use change; ODP = Depletion potential of the stratospheric ozone layer; AP = Acidification potential, Accumulated Exceedance; EP-freshwater = Eutrophication potential, fraction of nutrients reaching freshwater end compartment; EP-marine = Eutrophication potential, Accumulated Exceedance; POCP = Formation potential of tropospheric ozone; ADP-minerals&metals = Abiotic depletion potential for non-fossil resources; ADP-fossil = Abiotic depletion for fossil resources potential; WDP = Water (user) deprivation potential, deprivation-weighted water consumption													

Additional mandatory and voluntary impact category indicators

Results per declared unit – 1 m³ CLT by Stora Enso														
Indicator	Unit	A 1	A2	А3	A1-A3	A4	A5	B1-B7	C1	C2	C3	C4	D	
GWP-GHG⁴	kg CO₂ eq.	3,28E+1	8,71E+0	1,16E+1	5,31E+1	2,59E+1	5,38E+0	0,00E+0	4,01E+0	2,04E+0	2,03E+1	0,00E+0	-2,68E+2	

³ Disclaimer: The results of this environmental impact indicator shall be used with care as the uncertainties of these results are high or as there is limited experience with the indicator.

⁴ This indicator accounts for all greenhouse gases except biogenic carbon dioxide uptake and emissions and biogenic carbon stored in the product. As such, the indicator is identical to GWP-total except that the CF for biogenic CO₂ is set to zero.

Resource use indicators

	Results per declared unit – 1 m³ CLT by Stora Enso														
Indicator	Unit	A1	A2	А3	A1-A3	A4	A5	B1-B7	C1	C2	C3	C4	D		
PERE	MJ	4,60E+1	3,33E+0	7,83E+2	8,32E+2	5,37E+0	3,12E-1	0,00E+0	3,07E-1	4,23E-1	2,57E+0	0,00E+0	-4,45E+2		
PERM	MJ	7,43E+3	0,00E+0	4,44E-3	7,43E+3	0,00E+0	-4,44E-3	0,00E+0	0,00E+0	0,00E+0	-7,43E+3	0,00E+0	0,00E+0		
PERT	MJ	7,47E+3	3,33E+0	7,83E+2	8,26E+3	5,37E+0	3,07E-1	0,00E+0	3,07E-1	4,23E-1	-7,42E+3	0,00E+0	-4,45E+2		
PENRE	MJ	5,40E+2	3,03E+2	3,37E+2	1,18E+3	4,48E+2	5,82E+1	0,00E+0	5,79E+1	3,53E+1	1,30E+2	0,00E+0	-5,48E+3		
PENRM	MJ	1,16E+2	0,00E+0	3,61E+1	1,52E+2	0,00E+0	-3,61E+1	0,00E+0	0,00E+0	0,00E+0	-1,16E+2	0,00E+0	0,00E+0		
PENRT	MJ	6,56E+2	3,03E+2	3,73E+2	1,33E+3	4,48E+2	2,21E+1	0,00E+0	5,79E+1	3,53E+1	1,44E+1	0,00E+0	-5,48E+3		
SM	kg	0,00E+0	0,00E+0	0,00E+0	0,00E+0	0,00E+0	0,00E+0	0,00E+0	0,00E+0	0,00E+0	0,00E+0	0,00E+0	0,00E+0		
RSF	MJ	0,00E+0	0,00E+0	0,00E+0	0,00E+0	0,00E+0	0,00E+0	0,00E+0	0,00E+0	0,00E+0	0,00E+0	0,00E+0	0,00E+0		
NRSF	MJ	0,00E+0	0,00E+0	0,00E+0	0,00E+0	0,00E+0	0,00E+0	0,00E+0	0,00E+0	0,00E+0	0,00E+0	0,00E+0	0,00E+0		
FW	m³	4,31E-1	2,06E-2	7,91E-1	1,24E+0	4,64E-2	2,93E-3	0,00E+0	2,75E-3	3,66E-3	2,27E-1	0,00E+0	-2,14E+0		
Acronyms	Acronyms PERE = Use of renewable primary energy excluding renewable primary energy resources used as raw materials; PERM = Use of renewable primary energy resources used as raw materials; PERT = Total use of renewable primary energy resources used as raw materials; PENRM = Use of non-renewable primary energy resources used as raw materials; PENRM = Use of non-renewable primary energy resources used as raw materials; PENRT = Total use of non-renewable primary energy resources; SM = Use of secondary material; RSF = Use of renewable secondary fuels; NRSF = Use of non-renewable secondary fuels; FW = Use of net fresh water												used as raw		

Waste indicators

	Results per declared unit – 1 m³ CLT by Stora Enso														
Indicator	Unit	A 1	A2	А3	A1-A3	A4	A5	B1-B7	C1	C2	C3	C4	D		
Hazardous waste disposed	kg	1,34E-3	7,27E-4	4,29E-1	4,31E-1	1,02E-3	1,51E-4	0,00E+0	1,49E-4	8,05E-5	3,41E-4	0,00E+0	-4,18E-3		
Non-hazardous waste disposed	kg	2,44E+0	8,55E+0	5,02E+0	1,60E+1	3,94E+1	1,09E+0	0,00E+0	7,28E-2	3,11E+0	3,28E+0	0,00E+0	-9,00E+0		
Radioactive waste disposed	kg	1,02E-2	1,98E-3	3,28E-3	1,55E-2	2,86E-3	3,78E-4	0,00E+0	3,76E-4	2,25E-4	6,32E-4	0,00E+0	-1,98E-2		

Output flow indicators

•															
	Results per declared unit – 1 m³ CLT by Stora Enso														
Indicator	Unit	A 1	A2	А3	A1-A3	A 4	A5	B1-B7	C1	C2	C3	C4	D		
Components for re- use	kg	0,00E+0	0,00E+0	0,00E+0	0,00E+0	0,00E+0	0,00E+0	0,00E+0	0,00E+0	0,00E+0	0,00E+0	0,00E+0	0,00E+0		
Material for recycling	kg	0,00E+0	0,00E+0	0,00E+0	0,00E+0	0,00E+0	0,00E+0	0,00E+0	0,00E+0	0,00E+0	0,00E+0	0,00E+0	0,00E+0		
Materials for energy recovery	kg	0,00E+0	0,00E+0	0,00E+0	0,00E+0	0,00E+0	0,00E+0	0,00E+0	0,00E+0	0,00E+0	4,70E+2	0,00E+0	0,00E+0		
Exported energy, electricity	MJ	0,00E+0	0,00E+0	8,58E+0	8,58E+0	0,00E+0	4,35E+0	0,00E+0	0,00E+0	0,00E+0	0,00E+0	0,00E+0	0,00E+0		
Exported energy, thermal	MJ	0,00E+0	0,00E+0	3,08E+0	3,08E+0	0,00E+0	8,37E+0	0,00E+0	0,00E+0	0,00E+0	0,00E+0	0,00E+0	0,00E+0		

Additional environmental Information – alternative end-of-life scenarios Re-Use / Recycling / Landfill

				Re	esults pe	r declare	d unit –	1 m³ CLT	by Stora	Enso						
				Re-use				ı	Recycling	q				Landfill		
Indicator	Unit	C1	C2	C3	C4	D	C1	C2	C3	C4	D	C1	C2	C3	C4	D
GWP-fossil	kg CO₂ eq.	4,01E+0	2,04E+0	0,00E+0	0,00E+0	-4,44E+1	4,01E+0	2,04E+0	5,52E+0	0,00E+0	-1,59E+1	4,01E+0	2,04E+0	0,00E+0	4,30E+0	-4,54E-2
GWP-biogenic	kg CO₂ eq.	6,98E-4	8,12E-4	7,62E+2	0,00E+0	-3,46E-1	6,98E-4	8,12E-4	7,62E+2	0,00E+0	-1,63E-1	6,98E-4	8,12E-4	0,00E+0	1,01E+3	-1,50E-4
GWP luluc	kg CO₂ eq.	3,97E-4	7,67E-4	0,00E+0	0,00E+0	-8,34E-1	3,97E-4	7,67E-4	5,51E-4	0,00E+0	-1,81E-1	3,97E-4	7,67E-4	0,00E+0	1,03E-3	-5,57E-5
GWP total	kg CO₂ eq.	4,01E+0	2,05E+0	7,62E+2	0,00E+0	-4,56E+1	4,01E+0	2,05E+0	7,68E+2	0,00E+0	-1,62E+1	4,01E+0	2,05E+0	0,00E+0	1,02E+3	-4,56E-2
ODP	kg CFC 11 eq.	8,49E-7	5,10E-7	0,00E+0	0,00E+0	-7,51E-6	8,49E-7	5,10E-7	1,18E-6	0,00E+0	-1,12E-6	8,49E-7	5,10E-7	0,00E+0	1,46E-6	-4,49E-9
AP	mol H⁺ eq.	2,00E-2	6,51E-3	0,00E+0	0,00E+0	-2,38E-1	2,00E-2	6,51E-3	5,73E-2	0,00E+0	-1,33E-1	2,00E-2	6,51E-3	0,00E+0	3,43E-2	-1,43E-4
EP-freshwater	kg P eq.	1,32E-5	1,46E-5	0,00E+0	0,00E+0	-6,01E-3	1,32E-5	1,46E-5	1,83E-5	0,00E+0	-2,34E-3	1,32E-5	1,46E-5	0,00E+0	4,96E-5	-2,51E-6
EP-marine	kg N eq.	7,75E-3	1,43E-3	0,00E+0	0,00E+0	-6,19E-2	7,75E-3	1,43E-3	2,54E-2	0,00E+0	-3,45E-2	7,75E-3	1,43E-3	0,00E+0	2,67E-2	-2,16E-5
EP-terrestrial	mol N eq.	8,52E-2	1,59E-2	0,00E+0	0,00E+0	-7,26E-1	8,52E-2	1,59E-2	2,78E-1	0,00E+0	-4,02E-1	8,52E-2	1,59E-2	0,00E+0	1,41E-1	-2,45E-4
POCP	kg NMVOC eq.	2,41E-2	6,27E-3	0,00E+0	0,00E+0	-3,65E-1	2,41E-2	6,27E-3	7,65E-2	0,00E+0	-1,35E-1	2,41E-2	6,27E-3	0,00E+0	1,14E-1	-7,11E-5
ADP minerals&metals ³	kg Sb eq.	2,04E-6	4,89E-6	0,00E+0	0,00E+0	-2,07E-4	2,04E-6	4,89E-6	2,84E-6	0,00E+0	-1,55E-4	2,04E-6	4,89E-6	0,00E+0	1,34E-5	-2,68E-8
ADP-fossil3	MJ	5,45E+1	3,33E+1	0,00E+0	0,00E+0	-6,99E+2	5,45E+1	3,33E+1	7,57E+1	0,00E+0	-3,37E+2	5,45E+1	3,33E+1	0,00E+0	1,05E+2	-8,78E-1
WDP ³	m ³	7,77E-2	1,11E-1	0,00E+0	0,00E+0	-1,97E+1	7,77E-2	1,11E-1	1,08E-1	0,00E+0	-2,01E+1	7,77E-2	1,11E-1	0,00E+0	5,36E-1	-5,60E-3
GWP-GHG⁴	kg CO2 eq.	4,01E+0	2,04E+0	0,00E+0	0,00E+0	-4,50E+1	4,01E+0	2,04E+0	5,52E+0	0,00E+0	-1,60E+1	4,01E+0	2,04E+0	0,00E+0	2,73E+2	-4,55E-2
PERE	MJ	3,07E-1	4,23E-1	0,00E+0	0,00E+0	-7,90E+2	3,07E-1	4,23E-1	4,26E-1	0,00E+0	-2,93E+3	3,07E-1	4,23E-1	0,00E+0	4,66E+0	-8,96E-2
PERM	MJ	0,00E+0	0,00E+0	-7,43E+3	0,00E+0	-7,06E+3	0,00E+0	0,00E+0	-7,43E+3	0,00E+0	0,00E+0	0,00E+0	0,00E+0	0,00E+0	-7,43E+3	0,00E+0
PERT	MJ	3,07E-1	4,23E-1	-7,43E+3	0,00E+0	-7,85E+3	3,07E-1	4,23E-1	-7,43E+3	0,00E+0	-2,93E+3	3,07E-1	4,23E-1	0,00E+0	-7,42E+3	-8,96E-2
PENRE	MJ	5,79E+1	3,53E+1	0,00E+0	0,00E+0	-1,04E+3	5,79E+1	3,53E+1	8,04E+1	0,00E+0	-3,60E+2	5,79E+1	3,53E+1	0,00E+0	1,12E+2	-9,44E-1
PENRM	MJ	0,00E+0	0,00E+0	-1,16E+2	0,00E+0	-1,44E+2	0,00E+0	0,00E+0	-1,16E+2	0,00E+0	0,00E+0	0,00E+0	0,00E+0	0,00E+0	-1,16E+2	0,00E+0
PENRT	MJ	5,79E+1	3,53E+1	-1,16E+2	0,00E+0	-1,19E+3	5,79E+1	3,53E+1	-3,51E+1	0,00E+0	-3,60E+2	5,79E+1	3,53E+1	0,00E+0	-3,69E+0	-9,44E-1
SM	kg	0,00E+0	0,00E+0	0,00E+0	0,00E+0	0,00E+0	0,00E+0	0,00E+0	0,00E+0	0,00E+0	0,00E+0	0,00E+0	0,00E+0	0,00E+0	0,00E+0	0,00E+0
RSF	MJ	0,00E+0	0,00E+0	0,00E+0	0,00E+0	0,00E+0	0,00E+0	0,00E+0	0,00E+0	0,00E+0	0,00E+0	0,00E+0	0,00E+0	0,00E+0	0,00E+0	0,00E+0
NRSF	MJ	0,00E+0	0,00E+0	0,00E+0	0,00E+0	0,00E+0	0,00E+0	0,00E+0	0,00E+0	0,00E+0	0,00E+0	0,00E+0	0,00E+0	0,00E+0	0,00E+0	0,00E+0
FW	m³	2,75E-3	3,66E-3	0,00E+0	0,00E+0	-1,18E+0	2,75E-3	3,66E-3	3,82E-3	0,00E+0	-6,21E-1	2,75E-3	3,66E-3	0,00E+0	1,33E-1	-4,29E-4
HWD	kg	1,49E-4	8,05E-5	0,00E+0	0,00E+0	-4,09E-1	1,49E-4	8,05E-5	2,07E-4	0,00E+0	-3,95E-4	1,49E-4	8,05E-5	0,00E+0	1,29E-4	-6,58E-7
NHWD	kg	7,28E-2	3,11E+0	0,00E+0	0,00E+0	-1,51E+1	7,28E-2	3,11E+0	1,01E-1	0,00E+0	-3,61E+0	7,28E-2	3,11E+0	0,00E+0	9,41E+2	-1,77E-3
RWD	kg	3,76E-4	2,25E-4	0,00E+0	0,00E+0	-1,42E-2	3,76E-4	2,25E-4	5,23E-4	0,00E+0	-1,52E-3	3,76E-4	2,25E-4	0,00E+0	6,81E-4	-3,90E-6
CRU	kg	0,00E+0	0,00E+0	4,70E+2	0,00E+0	5,00E-2	0,00E+0	0,00E+0	0,00E+0	0,00E+0	0,00E+0	0,00E+0	0,00E+0	0,00E+0	0,00E+0	0,00E+0
MFR	kg	0,00E+0	0,00E+0	0,00E+0	0,00E+0	0,00E+0	0,00E+0	0,00E+0	4,70E+2	0,00E+0	0,00E+0	0,00E+0	0,00E+0	0,00E+0	0,00E+0	0,00E+0
MER	kg	0,00E+0	0,00E+0	0,00E+0	0,00E+0	0,00E+0	0,00E+0	0,00E+0	0,00E+0	0,00E+0	0,00E+0	0,00E+0	0,00E+0	0,00E+0	0,00E+0	0,00E+0
EEE	MJ	0,00E+0	0,00E+0	0,00E+0	0,00E+0	-8,09E+0	0,00E+0	0,00E+0	0,00E+0	0,00E+0	0,00E+0	0,00E+0	0,00E+0	0,00E+0	3,21E+1	0,00E+0
EET	MJ	0,00E+0	0,00E+0	0,00E+0	0,00E+0	-2,86E+0	0,00E+0	0,00E+0	0,00E+0	0,00E+0	0,00E+0	0,00E+0	0,00E+0	0,00E+0	6,76E+1	0,00E+0
	GWP-fossil = Glo	bal Warming	Potential fo	ssil fuels: G\	VP-biogenic	= Global Wa	arming Poter	ntial biogenic	· GWP-luluc	= Global Wa	rming Poten	itial land use	and land us	e change: O	DP = Deplet	ion potential

Acronyms

GWP-fossil = Global Warming Potential fossil fuels; GWP-biogenic = Global Warming Potential biogenic; GWP-luluc = Global Warming Potential land use and land use change; ODP = Depletion potential of the stratospheric ozone layer; AP = Acidification potential, Accumulated Exceedance; EP-freshwater = Eutrophication potential, fraction of nutrients reaching freshwater end compartment; EP-marine = Eutrophication potential, fraction of nutrients reaching marine end compartment; EP-terrestrial = Eutrophication potential, Accumulated Exceedance; POCP = Formation potential of tropospheric ozone; ADP-minerals&metals = Abiotic depletion potential for non-fossil resources; ADP-fossil = Abiotic depletion for fossil resources potential; WDP = Water (user) deprivation potential, deprivation-weighted water consumption; PERE = Use of renewable primary energy excluding renewable primary energy resources used as raw materials; PERM = Use of renewable primary energy resources; PENRE = Use of non-renewable primary energy resources used as raw materials; PENRM = Use of non-renewable primary energy resources used as raw materials; PENRT = Total use of non-renewable primary energy resources used as raw materials; PENRT = Total use of non-renewable primary energy resources; SM = Use of secondary material; RSF = Use of renewable secondary fuels; PENRT = Total use of non-renewable primary energy resources; SM = Use of secondary material; RSF = Use of renewable secondary fuels; FW = Use of non-renewable primary energy; EEE = Exported energy, electric; EET = Exported energy, thermal; *

Additional impact category indicators according to EN 15804+A2 – all modules including incineration end-of-life scenario

	Results per declared unit – 1 m³ CLT by Stora Enso														
Indicator	Unit	A1	A2	А3	A1-A3	A4	A5	B1-B7	C1	C2	C3	C4	D		
Particulate matter emissions	Disease incidence	7,63E-7	6,77E-7	1,76E-6	3,20E-6	2,26E-6	3,17E-7	0,00E+0	3,13E-7	1,78E-7	2,67E-6	0,00E+0	-1,92E-6		
Ionising radiation, human health ⁵	kBq U235 eq.	7,01E-1	1,26E+0	5,07E+0	7,03E+0	1,83E+0	2,33E-1	0,00E+0	2,32E-1	1,44E-1	4,21E-1	0,00E+0	-2,33E+1		
Ecotoxicity (freshwater)3	CTUe	2,98E+2	1,83E+2	1,17E+3	1,65E+3	3,29E+2	3,32E+1	0,00E+0	3,19E+1	2,60E+1	1,72E+2	0,00E+0	-1,36E+3		
Human toxicity, cancer effects ³	CTUh	2,84E-8	4,14E-9	1,87E-8	5,12E-8	8,98E-9	3,80E-9	0,00E+0	3,59E-9	7,08E-10	1,42E-7	0,00E+0	-4,28E-8		
Human toxicity, non- cancer effects ³	CTUh	6,44E-7	1,13E-7	5,63E-7	1,32E-6	3,46E-7	2,45E-8	0,00E+0	2,19E-8	2,73E-8	4,55E-7	0,00E+0	-1,09E-6		
Land use related impacts / soil quality ³	dimensionless	3,72E+4	1,35E+2	2,13E+3	3,95E+4	4,82E+2	7,24E+0	0,00E+0	6,94E+0	3,80E+1	2,35E+1	0,00E+0	-3,90E+2		

Additional impact category indicators according to EN 15804+A2 - alternative end-of-life scenarios Re-Use / Recycling / Landfill

	Results per declared unit – 1 m³ CLT by Stora Enso															
				Re-use				F	Recycling	3				Landfill		
Indicator	Unit	C1	C2	C3	C4	D	C1	C2	C3	C4	D	C1	C2	C3	C4	D
Particulate matter emissions	Disease incidence	3,13E-7	1,78E-7	0,00E+0	0,00E+0	-1,52E-6	3,13E-7	1,78E-7	1,52E-6	0,00E+0	-5,04E-6	3,13E-7	1,78E-7	0,00E+0	7,39E-7	-3,63E-10
Ionising radiation, human health ⁵	kBq U235 eq.	2,32E-1	1,44E-1	0,00E+0	0,00E+0	-6,36E+0	2,32E-1	1,44E-1	3,22E-1	0,00E+0	-1,92E+0	2,32E-1	1,44E-1	0,00E+0	4,86E-1	-4,64E-3
Ecotoxicity (freshwater)3	CTUe	3,19E+1	2,60E+1	0,00E+0	0,00E+0	-1,52E+3	3,19E+1	2,60E+1	4,43E+1	0,00E+0	-7,60E+2	3,19E+1	2,60E+1	0,00E+0	8,88E+1	-2,67E-1
Human toxicity, cancer effects ³	CTUh	3,59E-9	7,08E-10	0,00E+0	0,00E+0	-4,69E-8	3,59E-9	7,08E-10	1,71E-9	0,00E+0	-1,13E-7	3,59E-9	7,08E-10	0,00E+0	3,04E-9	-7,88E-12
Human toxicity, non- cancer effects ³	CTUh	2,19E-8	2,73E-8	0,00E+0	0,00E+0	-1,22E-6	2,19E-8	2,73E-8	3,21E-8	0,00E+0	-4,89E-7	2,19E-8	2,73E-8	0,00E+0	4,00E-7	-2,14E-10
Land use related impacts / soil quality ³	dimensionless	6,94E+0	3,80E+1	0,00E+0	0,00E+0	-3,75E+4	6,94E+0	3,80E+1	9,64E+0	0,00E+0	-1,59E+4	6,94E+0	3,80E+1	0,00E+0	2,74E+2	-7,69E-2

³ Disclaimer: The results of this environmental impact indicator shall be used with care as the uncertainties of these results are high or as there is limited experience with the indicator.

⁵ Disclaimer: This impact category deals mainly with the eventual impact of low dose ionizing radiation on human health of the nuclear fuel cycle. It does not consider effects due to possible nuclear accidents, occupational exposure nor due to radioactive waste disposal in underground facilities. Potential ionizing radiation from the soil, from radon and from some construction materials is also not measured by this indicator.

References

EPD International (2021): General Programme Instructions for the International EPD® System. version 4.0 dated 2021-03-29.

EPD International (2018): PCR 2019:14 Construction products, version 1.2.5, dated 2022-11-01

EPD International (2021): C-PCR-006 (to PCR 2019:14). Wood and wood-based products for use in construction, version 2019-12-20

Standards

EN 15804:2012 + A2:2019 Sustainability of construction works - Environmental product declarations - Core rules for the product category of construction products

EN 16485:2014 Round and sawn timber. Environmental product declarations. Product category rules for wood and wood-based products for use in construction

EN 16449:2014 Wood and wood-based products. Calculation of the biogenic carbon content of wood and conversion to carbon dioxide

EN 15942:2012 Sustainability of construction works - Environmental product declarations - Communication format business-to-business

ISO 14025:2010 Environmental labels and declarations. Type III environmental declarations. Principles and procedures.

ISO 14044:2006 Environmental management. Life Cycle Assessment. Requirements and guidelines.

Detailed product information



More about CLT on our website



CLT technical brochure

Cross-laminated timber (CLT) - Mass timber construction | Stora Enso

EPD owner and LCA author

Stora Enso
Division Wood Products
E-mail sustainability.wp@storaenso.com
Tel +358 2046 114
www.storaenso.com