

# Remuneration

Part of Stora Enso's Annual Report 2021





**Annual Report 2021** 

#### Remuneration

etter from the Remuneration Committee Chair1	
Introduction2	
Decision-making procedure2	
Remuneration policy summary 2	
Remuneration development4	
Annual report on remuneration 20215	,

# Remuneration

#### Letter from the Remuneration Committee Chair

#### Dear Shareholders,

On behalf of the Board, I present our 2021 Remuneration report. This report includes the main principles of our remuneration for the members of the Board of Directors, President and CEO and Deputy CEO, and our remuneration decision-making procedure; a description of our current policy and details of how our remuneration arrangements were implemented during year 2021. Information on remuneration for the Group Leadership Team is presented in Financial Report 2021.

#### **General remuneration principles**

Stora Enso aims to provide a level of remuneration that motivates, encourages, attracts and retains employees of the highest calibre. To maximise the effectiveness of remuneration within Stora Enso, careful consideration is taken to ensure that the remuneration elements drive the business strategy of the company and its long-term financial interests. The Remuneration Committee is fully aware of its responsibility in ensuring that remuneration supports and drives our strategic priorities. In addition, a fundamental element in the remuneration principles at Stora Enso is the concept of pay-for-performance, and an important aspect of our approach to remuneration is to look at the total remuneration provided to employees.

#### Remuneration outcomes during 2021

During the year, all remuneration to members of the Board of Directors, President and CEO, and Deputy CEO in relation to 2021 was awarded in accordance with the Remuneration policy approved in 2020.

The outcome of the Short-term incentive plan for 2021 was approved in early 2022 in relation to performance against the financial metric Operating Cash Flow that had been set at the beginning of the year, and measurable individual key targets (including safety). Stora Enso achieved performance above applicable financial targets for the year, which resulted in STI earnings above target for the CEO and Deputy CEO. Details of the STI outcomes are provided in the section on Short Term Incentive (STI) programme for the CEO and Deputy CEO.

The 2019 Performance share plan outcome was approved in early 2022 based on pre-agreed measures. Performance was measured over three years beginning on 1 January, 2019, and ending on 31 December, 2021. Further details of the vesting outcome for the share programmes is provided in the section on Long Term Incentive (LTI) programmes for the CEO and Deputy CEO.

#### Remuneration Policy review

The Board of Directors proposes to the Annual General Meeting 2022 that Remuneration Policy is amended so that the Long Term Incentive (LTI) programme in addition to financial targets can include strategic and ESG (Environmental, Social and Governance) targets. The updated Remuneration Policy is available on the Company's website storaenso.com/agm. Including strategic and ESG targets as performance metrics is in line with the purpose of the LTI programme and aligned with our long-term strategy.

The Remuneration Committee will continue to monitor our Remuneration policy's effectiveness and appropriateness for our business. By the date of this report, no clawback provisions have been used. We will ensure that the policy continues to support the Group's strategy. In addition, we will carefully review the views of our shareholders and other stakeholders when setting the executive remuneration.

#### Antti Mäkinen

Chair of the Remuneration Committee

#### storgenso Annual Report 2021

#### Remuneration

Letter from the Remuneration	
Committee Chair	1
Introduction	2
Decision-making procedure	2
Remuneration policy summary	2
Remuneration development	4
Annual report on remuneration 2021	5

### Introduction

This report has been prepared in accordance with the Finnish Corporate Governance Code of 2020, which is available at <a href="cgfinland.fi">cgfinland.fi</a>, and the requirements set forth in the Finnish Decree of the Ministry of Finance of the remuneration policy and remuneration report (608/2019) as well as other applicable regulations. Stora Enso also complies with the Swedish Corporate Governance Code ("Swedish Code"), with the exception of the deviations listed in <a href="Appendix 1">Appendix 1</a> of the Corporate Governance Report. The deviations are due to differences between the Swedish and Finnish legislation, governance code rules, and practices, and in these cases Stora Enso follows the practice in its domicile. The Swedish Code is issued by the Swedish Corporate Governance Board and is available at corporategovernanceboard.se.

#### **Decision-making procedure**

The shareholders at the Annual General Meeting decide annually on the remuneration of the Board members (including the remuneration of the members of Board committees). The proposals for the AGM concerning the remuneration for the Chair, Vice Chair and members of the Board as well as the remuneration for the Chair and members of the committees of the Board are prepared by the Company's Shareholders' Nomination Board, which is composed of representatives of the main shareholders of the Company as well as Board member representatives and described in more detail in the Corporate Governance Report. The Board representatives of the Shareholders' Nomination Board do not participate in the decision-making relating to Board or Board Committee remuneration.

The Board appoints the CEO and approves his/her remuneration as well as the remuneration of other GLT members. The Board's Remuneration Committee prepares remuneration related matters and proposals for the Board and is further responsible for ensuring that management remuneration principles are aligned with the Company's objectives and shareholder interest.

# Remuneration decision-making procedure

# The Shareholders' Nomination Board Prepares proposal on Board and committee remuneration Annual General Meeting Decides on the Board and committee remuneration

# Directors Decides on the CEO's and GLT members' remuneration

Board of

Approves Company's compensation and other benefit plans

#### Remuneration Committee

Prepares

remuneration related matters and proposals for the Board and reviews the Company's compensation structure

# President and CEO

Other Group Leadership Team members

#### Remuneration Policy Summary

This Remuneration Policy summary describes Stora Enso's main principles and the decision-making process of remuneration for the members of the Board, President and the Chief Executive Officer (CEO) and Deputy CEO, and the remuneration elements for them. For the full Remuneration Policy, see storaenso.com.

#### **Board remuneration**

The remuneration of the members of the Board may depend on their respective roles as Chair, Vice Chair, and Members of the Board or its committees. Board remuneration can be paid in cash or in cash and shares as further decided by the AGM.

#### Remuneration for the President and Chief Executive Officer (CEO) and Deputy CEO

The total remuneration to the CEO and Deputy CEO consists of:

- annual base salary (ABS)
- variable pay components as short-term incentives (cash when applicable) and longterm incentives (shares when applicable)
- long-term benefits (pension, medical and health benefits)

The purpose, operation, opportunity and link to performance of each remuneration element is described as following:

#### Annual Base Salary - ABS (Fixed pay)

The purpose of the base salary is to attract and retain talent of the calibre to deliver our strategic priorities. There is no maximum salary limit. The CEO and Deputy CEO salary increases take into consideration average salary increases for appropriate parts of the wider workforce. Increases may be larger, or applied more often, at the discretion of the Board under certain circumstances such as, but not limited to, the general development of business, financial performance, operational performance or when required considering market practice.



#### storgenso Annual Report 2021

#### Remuneration

Letter from the Remuneration	
Committee Chair1	
Introduction2	
Decision-making procedure 2	
Remuneration policy summary2	
Remuneration development4	
Annual report on	
remuneration 20215	

# Short Term Incentives – STI (Variable pay)

The purpose of the STI programme is to drive alignment against set objectives and to create engagement by setting clear measurable yearly targets that will have a direct impact on company performance. There is the opportunity of a maximum percentage of the annual fixed salary if targets are met. The STI maximum opportunity is reviewed yearly to ensure market competitiveness and link to strategy. The Board may decide on a maximum STI opportunity of 50%–100% of ABS for the CEO and Deputy CEO.

The STI programme is based partly on financial metrics and partly on measurable non-financial operational metrics that are set at the beginning of each year and measured for one year.

Operational metrics are based on the Stora Enso balanced scorecard, with targets in the strategic areas of Innovation, Customer Insight, Structured Processes, Motivated Employees and Special Projects. These may also be adjusted to reflect any changes in the balanced scorecard. Operational metrics will account for no more than 40% of the STI opportunity. Target levels of operational metrics for the CEO and the Deputy CEO are decided by the Board.

# Long Term Incentives – LTI (Variable pay)

The purpose of the LTI is to incentivise and align management with shareholder interests and the long-term strategy of the company, including its sustainability. This is done through setting measurable financial long-term targets as well as through encouraging personal share ownership.

LTI consists of a Performance Share award in Stora Enso shares. LTI maximum opportunity is reviewed yearly to ensure market competitiveness and link to strategy. The Board may decide on a maximum LTI opportunity of 70%–120% of ABS for the CEO, and Deputy CEO.

Each LTI plan has a share price cap set in EUR. The number of shares transferred to the participant is reduced proportionally, should the share price at vesting date exceed this share price cap.

The shares will vest dependent on at least three-year financial performance criteria proposed by the Remuneration Committee and decided by the Board.

#### Long Term Benefits - LTB

The purpose is to stay competitive and aligned to market practice, giving the CEO and Deputy CEO the confidence of a solid insurance coverage during their term of office, and the opportunity to retire at the normal retirement age.

In Finland, the contributions on top of the statutory pension shall be limited to 23.5% of pensionable salary, while in Sweden, total pension contributions shall be limited to 30% of pensionable salary. Pensionable salary is a fixed salary and paid STI. The retirement age is 65 years.

The CEO and Deputy CEO may have accident, disability and death insurances in line with collectively agreed pension plans, to the extent that those include this coverage in Sweden and Finland. In addition, the CEO and Deputy CEO may be covered by a company sponsored health insurance. The cost of the above-mentioned insurances may be up to 4% of fixed salary.

#### Other Benefits

The purpose is to stay competitive and aligned to market practice. Some benefits will also help to attract and retain talent. Benefits are based on cost and will be provided in line with local market practice. The cost of the car benefit may be up to 4% of the fixed salary.

The level of Relocation Benefits will depend on individual circumstances and market practice. These will be provided for a limited period of time.



#### storgenso Annual Report 2021

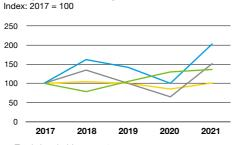
#### Remuneration

Letter from the Remuneration	
Committee Chair1	
Introduction2	
Decision-making procedure2	
Remuneration policy summary 2	
Remuneration development4	
Annual report on remuneration 20215	

#### Remuneration development

The graph below shows the development for selected financial measures since 2017 and up until 2021. Financial results for 2021 are unique in this time period in the sense that it is the only year in which all four selected measures are above 2017 levels.

#### Five-year financial performance



- Total shareholder return¹
- Earnings per share
- Operational EBIT<sup>2</sup>
- Sales
- <sup>1</sup> Based on FactSet data.
- <sup>2</sup> Operational Earnings Before Interest and Tax (EBIT).

The graph "Five-year comparison of paid remuneration" shows the CEO, Deputy CEO, Board, and average employee remuneration development since 2017 and up until 2021. Amounts have been indexed to 100 at the 2017 year level in order to show the relative development in the years 2017–2021.

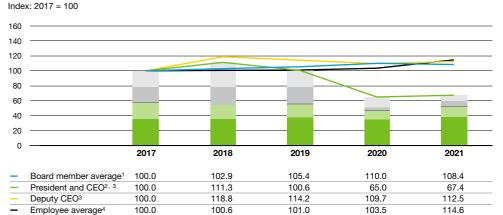
During the period 2017–2020, the employee average remuneration has remained relatively unchanged, while the average increased in 2021 by 14.6% (114.6) since 2017. The board members remuneration increased by 8.4% (108.4), and the Deputy CEO remuneration increased by 12.5% (112.5) in the period 2017–2021.

There was a high variance in CEO and Deputy CEO remuneration in the 2017–2021, since these are heavily dependent on variable pay parts (STI and LTI) that depend on financial company performance. Note that LTI is a significant part of CEO remuneration and LTI payouts are based on the financial performance of the three last years. Financial performance (EPS, Operating EBIT) decreased in 2019-2020 and, as a result, variable pay-outs were also lower. Therefore, CEO and deputy CEO remuneration were lower in 2020-2021 compared to 2018. The increased financial performance in 2021 is expected to increase remuneration paid in 2022. It should be noted that although we can show a correlation between financial performance and variable pay, variable pay outcomes depend on the performance towards set targets that may be higher or lower than actual outcomes.

To illustrate the impact of different components to CEO remuneration, we have broken down the remuneration into bars that illustrate the relative development of pay elements in 2017–2021. Due to variance in variable pay, CEO remuneration increased in 2018 but fell back in 2019, and resulted in a 32.6% (67.4) lower remuneration in 2021 compared to 2017.

At Stora Enso, company performance is linked to the remuneration for approximately 97% of our employees through various profit sharing and variable pay programmes.

#### Five-year comparison of paid remuneration



#### President and CEO

- Annual salary
- Pension
- Other benefits
- Short Term Incentives
- Long Term Incentives
- <sup>1</sup> Total Board member fees divided by number of Board members. The index will vary depending on the total board fees paid as well as the Board composition.

  <sup>2</sup> The current President and CEO started on 1 December 2019. Due to that, only 1 month of STI was paid in 2020 as time in the CEO
- position, whereas full year of STI is included in the 2021 figure. Amounts in the years 2019-2021 relate to payments made to the current President and CEO after that date, as well as amounts paid to the previous President and CEO that relate to the period before that date.

  3 Remuneration depends on a fixed part, such as base salary, pension and other benefits, but also to a large extent on variable pay parts that may result in higher or lower total remuneration year-to-year.
- <sup>4</sup> The total wages and salaries paid to employees in Stora Enso divided by the average number of employees. The index will vary based on the total headcount and total wages and salaries paid.

#### **Annual Report 2021**

#### Remuneration

Letter from the Remuneration	
Committee Chair1	
Introduction2	
Decision-making procedure2	
Remuneration policy summary 2	
Remuneration development4	
Annual report on	
remuneration 20215	

# **Annual report on remuneration 2021**

Remuneration presented in the report is either earned and paid during 2021, or earned and due to be paid in 2022.

During 2021, there has been no recovery of paid or reduction of outstanding awards in respect of the President and CEO or Deputy CEO. There have been no deviations from the decision-making procedure as set out in the Stora Enso Remuneration Policy.

#### Board member remuneration in 2021

In 2021, the Stora Enso Board members were compensated as set out in the following chart.

#### **Board remuneration**

	Year Ended 31 December		
EUR	2021	2020	
Chair	197,000	197,000	
Vice Chair	112,000	112,000	
Board Member	76,000	76,000	

Pursuant to the decision by the Annual General Meeting 2021, the annual remuneration for the members of the Board has been paid in Company shares and cash so that 40% was paid in Stora Enso R shares purchased on the Board members' behalf on the market at a price determined in public trading, and the rest in cash. The shares were purchased within two weeks of the AGM 2021. The Company has paid all costs and transfer tax related to the purchase of Company shares. The Company has no formal policy requirements for the Board members to retain shares received as remuneration.

In addition, the AGM decided that the following annual remuneration be paid to the members of the Board Committees:

- for the Chair of the Financial and Audit Committee EUR 21.200, and
- for the members of the Financial and Audit Committee EUR 14,800 each,
- for the Chair of the Remuneration Committee EUR 10,600, and
- for the members of the Remuneration Committee EUR 6.400 each.
- for the Chair of the Sustainability and Ethics Committee EUR 10,600, and
- for the members of the Sustainability and Ethics Committee EUR 6,400 each.

#### **Board Remuneration and Committee Memberships**

	fear Ended 31 December					
	2021				2020	
EUR thousand (before taxes)	Board remuneration	Financial and Audit Committee	Remuneration Committee	Sustainability and Ethics Committee	Total	Total
Board members at 31 December 2021						
Antti Mäkinen, Chair	197		11		208	82
Håkan Buskhe, Vice Chair	112		6		118	82
Elisabeth Fleuriot	76	15			91	91
Hock Goh	76	15			91	91
Helena Hedblom	76			6	82	
Mikko Helander	76			6	82	82
Christiane Kuehne	76			11	87	87
Richard Nilsson	76	21			97	97
Hans Sohlström	76		6		82	
Former Board members						
Jorma Eloranta (until 19 March 2021)	-	_	_	_	_	222
Hans Stråberg (until 19 March 2021)	_	_	_	_	_	118
Total remuneration as Directors <sup>1, 2, 3</sup>	841	51	23	23	939	953

Year Ended 31 December

<sup>&</sup>lt;sup>1</sup>40% of the Board remuneration, excluding Committee remuneration, in 2021 was paid in Stora Enso R shares purchased from the market and distributed as follows: to Chair 4,746 R shares, Vice Chair 2,698 R shares, and members 1,831 R shares each. The Company has no formal policy requirements for the Board members to retain shares received as remuneration.

<sup>&</sup>lt;sup>2</sup> Stora Enso's Shareholders' Nomination Board has been appointed by the AGM in 2016 to exist until otherwise decided. The Shareholders' Nomination Board according to its Charter as approved by the AGM comprises of four members: the Chair and Vice Chair of the Board of Directors, as well as two members appointed by the two largest shareholders (one each) as of 31 August each year. No separate remuneration is paid to members of the Nomination Board.

<sup>3</sup> The Company additionally pays the transfer tax for share purchases for each member, in line with AGM decision, which amount is considered also taxable income for each member.



#### stordenso Annual Report 2021

#### Remuneration

Letter from the Remuneration	
Committee Chair	1
Introduction	2
Decision-making procedure	2
Remuneration policy summary	2
Remuneration development	4
Annual report on	
emuneration 2021	5

#### **CEO and Deputy CEO remuneration**

The total earned (paid) remuneration for the current President and CEO in the period 1 January to 31 December 2021 amounted to EUR 2,027,000 (1,731,000), including annual base salary, customary fringe benefits (such as car and mobile phone) STI and LTI programmes, and pension.

2021 Paid and earned CEO remuneration

Annual base salary	EUR 981,333 was earned and paid in fixed salary during 2021.
Short-term incentive	In 2020 the CEO was entitled to an STI programme with a maximum opportunity of 75% of annual fixed salary. Paid STI in 2021 related to the time as CEO in 2020 amounted to 17.8% of the annual salary with a corresponding value of EUR 175,000.
	In 2021, the CEO was entitled to an STI programme with a maximum opportunity of 75% of the annual fixed salary. Earned STI related to 2021, due to be paid in 2022, amounted to 68% of the annual salary, with a corresponding value of EUR 672,000.
Long-term incentive	Paid LTI in 2021 related to the 2018 LTI programme amounted to 12,066 shares corresponding to a value of EUR 201,000 before tax. <sup>1</sup>
	The 2019 LTI programme (performance period 2019–2021) ended at year end and is due to be paid in 2022. The programme resulted in a 0% performance outcome and no shares will be transferred.
Other benefits	Benefits include holiday pay, mobile phone, car, and insurance amounting to EUR 33,000.
Pension	The retirement age is 65. The President and CEO's pension plan consists of a defined contribution pension plan with contributions of 30% of pensionable salary. Pension contributions amounted to EUR 341,000 during the year.
Termination of assignment	There is a notice period of six months with a severance payment of twelve months salary on termination by the company but with no contractual payments on any change of control.
Total earned remuneration (paid)	Total remuneration earned (paid) in 2021 amounted to EUR 2,027,000 (1,731,000). <sup>2,3</sup>
Earned proportion of fixed to variable remuneration (paid)	The proportion of fixed compensation earned was 67% (78%), while the proportion of variable compensation earned was 33% (22%).

<sup>&</sup>lt;sup>1</sup>Vesting price EUR 16.65

The total earned (paid) remuneration for the current Deputy CEO in the period 1 January to 31 December 2021 amounted to EUR 845,000 (873,000), including annual salary, customary fringe benefits (such as car and mobile phone) STI and LTI programmes, and a supplementary pension.

2021 Paid and earned Deputy CEO remuneration

Annual base salary	EUR 419,000 was earned and paid in fixed salary during 2021.
Short-term incentive	In 2020, the Deputy CEO was entitled to an STI programme with a maximum opportunity of 50% of the annual fixed salary. Paid STI in 2021 related to 2020 amounted to 12.9% of the annual salary with a corresponding value of EUR 54,000.
	In 2021, the Deputy CEO was entitled to an STI programme with a maximum opportunity of 50% of the annual fixed salary. Earned STI related to 2021, due to be paid in 2022, amounted to 46% of the annual salary, with a corresponding value of EUR 191,000.
Long-term incentive	Paid LTI in 2021 related to the 2018 LTI programme amounted to 9,936 shares corresponding to a value of EUR 165,000 before tax.1
	The 2019 LTI programme (performance period 2019–2021) ended at year end and is due to be paid in 2022. The programme resulted in a 0% performance outcome and no shares will be transferred.
Other benefits	Benefits include holiday pay, mobile phone, car, and insurance amounting to EUR 35,000.
Pension	The retirement age is 65. The Deputy CEO's pension plan includes mandatory TyEl and a supplementary defined contribution pension plan with contributions of 23,5% of pensionable salary. Pension costs amounted to EUR 199,000 during the year.
Termination of assignment	There is a notice period of six months with a severance payment of twelve months salary on termination by the company but with no contractual payments on any change of control.
Total remuneration (paid)	Total compensation earned (paid) in 2021 amounted to EUR 845,000 (873,000). <sup>2</sup>
Proportion of fixed to variable remuneration (paid)	The proportion of fixed compensation earned was 77% (75%), while the proportion of variable compensation earned was 23% (25%).

<sup>&</sup>lt;sup>1</sup> Vesting price EUR 16.65

<sup>&</sup>lt;sup>2</sup> Earned amounts include STI and LTI earned during 2021 and are due to be paid in 2022. The paid amount includes STI and LTI paid during 2021.
<sup>3</sup> EUR 1,720,000 was paid from Stora Enso AB and EUR 11,000 was paid from Stora Enso Oyj.

<sup>&</sup>lt;sup>2</sup> Earned amounts include STI and LTI earned during 2021 and are due to be paid in 2022. The paid amount includes STI and LTI paid



#### stordenso Annual Report 2021

#### Remuneration

Letter from the Remuneration Committee Chair	. 1
Introduction	
Decision-making procedure	2
Remuneration policy summary	2
Remuneration development	4
nual report on nuneration 2021	. 5

#### Short Term Incentive (STI) programme for the CEO and Deputy CEO

The CEO and Deputy CEO are entitled to an STI programme decided by the Board each year. The 2021 STI programme was based 70% on financial targets 10% on Safety, and 20% on individual metrics/targets. The outcome was as detailed below.

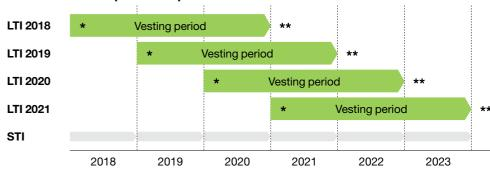
	Description of Criteria	Weighting	Performance (0–100%) <sup>1</sup>	STI outcome <sup>2</sup>	
CEO	Group Operating Cash Flow	70%		EUR 672,000	
	Group Safety	10%	90%	(68% out of the Annual Base Salary)	
	Individual metrics/ targets <sup>3</sup>	20%			
Deputy CEO	Group Operating Cash Flow	70%		EUR 191,000	
	Group Safety	10%	87%	(46% of the Annual Base Salary)	
	Individual metrics/ targets <sup>3</sup>	20%			

<sup>&</sup>lt;sup>1</sup>Measured performance (out of 100%)

#### Long Term Incentive (LTI) programmes for the CEO and Deputy CEO

The CEO and Deputy CEO participate in 2019, 2020 and 2021 share based LTI programmes. The 2019 and 2020 programmes have three-year performance periods. In the 2021 programme the target metrics are set for each one-year period and performance is measured based on accumulated target metrics and outcomes for the three-year period. All three programmes vest in only one portion after three years. The 2019 programme is related to the performance period 2019–2021, the 2020 programme is related to the performance period 2020–2022 and the 2021 programme is related to the performance period 2021–2023. The opportunity under the current outstanding LTI programmes are in Performance Shares.





<sup>\*</sup> Date of grant 1 March \*\* Date of vest 1 March ... Yearly STI programme LTI Long term incentive STI Short term incentive

During the year the LTI 2018 programme was paid out, the performance period for the LTI 2019 programme ended, and the LTI 2021 programme was launched. The CEO was awarded 95% of annual base salary in the 2021 LTI programme, while the Deputy CEO was awarded shares corresponding to 70% of annual base salary. The LTI 2019 programme resulted in a 0% performance outcome due to be paid in 2022. Further to LTI 2019, the CEO and Deputy CEO held outstanding awards in the LTI 2020 and LTI 2021 programmes at year end.

	Plan type	Plan name	Performance period	Award date	Vesting date	Performance criteria <sup>1</sup>	Awarded shares	Performance outcome	Shares paid/ earned <sup>2</sup>
CEO	Performance share plan	LTI 2018	1 January 2018 to 31 December 2020	1 March 2018	1 March 2021	EVA, EPS	24,210	49.84%	12,066 <sup>3</sup>
		LTI 2019	1 January 2019 to 31 December 2021	1 March 2019	1 March 2022	EVA, EPS	27,160	0%	0
		LTI 2020	1 January 2020 to 31 December 2022	1 March 2020	1 March 2023	EVA, EPS	75,080	-	_
		LTI 2021	1 January 2021 to 31 December 2023	2 March 2021	1 March 2024	EVA, EPS	57,387	-	_
Deputy CEO	Performance share plan	LTI 2018	1 January 2018 to 31 December 2020	1 March 2018	1 March 2021	EVA, EPS	19,936	49.84%	9,936 <sup>3</sup>
		LTI 2019	1 January 2019 to 31 December 2021	1 March 2019	1 March 2022	EVA, EPS	23,850	0%	0
		LTI 2020	1 January 2020 to 31 December 2022	1 March 2020	1 March 2023	EVA, EPS	25,340	-	_
		LTI 2021	1 January 2021 to 31 December 2023	2 March 2021	1 March 2024	EVA, EPS	18,514	-	=

<sup>&</sup>lt;sup>1</sup> Economic Value Added (EVA), Earnings per Share (EPS).

Stora Enso recommends and expects GLT members to hold Stora Enso shares at a value corresponding to at least one annual base salary. Stora Enso shares received as remuneration are therefore recommended not to be sold until this level has been reached.

<sup>&</sup>lt;sup>2</sup> Total earned STI outcome due to be paid in 2021.

<sup>&</sup>lt;sup>3</sup> Measurable strategic targets

<sup>&</sup>lt;sup>2</sup>The total number of shares actually transferred will be lower because a portion of shares corresponding to the tax obligation will be withheld to cover income tax.

<sup>&</sup>lt;sup>3</sup> Gross shares paid at vest date 2021.



stordenso Annual Report 2021

#### Stora Enso Oyj

P.O. Box 309 FI-00101 Helsinki, Finland Visiting address: Salmisaarenaukio 2 Tel. +358 2046 111

#### Stora Enso AB

P.O. Box 70395 SE-107 24 Stockholm, Sweden Visiting address: World Trade Center Klarabergsviadukten 70, C4 Tel. +46 1046 46 000

storaenso.com group.communications@storaenso.com

#### Concept and design: Miltton Oy

It should be noted that Stora Enso and its business are exposed to various risks and uncertainties and certain statements herein which are not historical facts, including, without limitation those regarding expectations for market growth and developments; expectations for growth and profitability; and statements preceded by "believes", "expects", "anticipates", "foresees", or similar expressions, are forward-looking statements. Since these statements are based on current plans, estimates and projections, they involve risks and uncertainties, which may cause actual results to materially differ from those expressed in such forward-looking statements. Such factors include, but are not limited to: (1) operating factors such as continued success of manufacturing activities and the achievement of efficiencies therein, continued success of product development, acceptance of new products or services by the Group's targeted customers, success of the existing and future collaboration arrangements, changes in business strategy or development plans or targets, changes in the degree of protection created by the Group's patents and other intellectual property rights, the availability of capital on acceptable terms; (2) industry conditions, such as strength of product demand, intensity of competition, prevailing and future global market prices for the Group's products and the pricing pressures thereto, price fluctuations in raw materials, financial condition of the customers and the competitors of the Group, the potential introduction of competing products and technologies by competitors; and (3) general economic conditions, such as rates of economic growth in the Group's principal geographic markets or fluctuations in exchange and interest rates. All statements are based on management's best assumptions and beliefs in light of the information currently available to it and Stora Enso assumes no obligation to publicly update or revise any forward-looking statement except to the extent legally required.